WATER POLLUTION (G TOOR AND L NGHIEM, SECTION EDITORS)



Municipal Solid Waste Landfill Leachate Characteristics and Their Treatment Options in Tropical Countries

Lahiru Lindamulla^{1,2} · Nadeeshani Nanayakkara¹ · Maazuza Othman² · Shameen Jinadasa¹ · Gemunu Herath¹ · Veeriah Jegatheesan²

Accepted: 8 May 2022 / Published online: 29 June 2022 $\ensuremath{\textcircled{O}}$ The Author(s) 2022

Abstract

This review assesses the leachate quality from waste disposal sites in tropical climate zone. Through this review, data from 228 leachate samples from 145 waste disposal sites from 18 countries in the tropical region were analyzed. The 12 types of sites were considered for the analysis based on the climatic conditions, age, and the operating condition of the site. Tropical rainforest, tropical monsoon, and tropical savanna climates were identified for the climatic zone classification. Age of site was classified as young and old. The operating conditions were classified as engineered landfill and open dump site. Eighteen leachate quality parameters were included in the analysis. Leachate pollution index indicated that young sites from tropical rainforest zone and tropical monsoon zone have higher pollution potential, while the pollution potential in tropical savanna zone did not demonstrate considerable difference in pollution potential. Positive correlation could be seen among biological oxygen demand, chemical oxygen demand, total dissolved solids, and total Kjeldahl nitrogen. pH negatively correlated with organic pollutants as well as heavy metals. Analysis of emerging contaminants present in landfill leachate is limited in tropical region; thus, it is recommended to conduct studies on emerging contaminants. Further, the leachate treatment options considered in tropical region are discussed in this review.

Keywords Landfill leachate · Leachate pollution index · Leachate treatment · Tropical countries

Highlights

- Leachate quality from tropical landfills is analyzed.
- Leachate Pollution Index is used to assess the pollution potential.
- Young open dumpsites poses higher pollution potential.
- Different treatment options are considered for leachate treatment.

This article is part of Topical Collection on Water Pollution

🖂 Lahiru Lindamulla

Veeriah Jegatheesan jega.jegatheesan@rmit.edu.au

- ¹ Department of Civil Engineering, University of Peradeniya, Peradeniya 20400, Sri Lanka
- ² School of Engineering and Water: Effective Technologies and Tools (WETT) Research Centre, RMIT University, Melbourne, VIC 3000, Australia

Introduction

Background

A landfill is an engineered method commonly used for the systematic disposal of municipal solid waste (MSW) and hazardous waste safely. In most of the developing countries, a primary stage of landfilling in the form of open dumping is used to dispose solid waste [1]. Landfill leachate, gas emissions, slope stability, and odor control are identified as concerns of designing and operating a landfill [2••].

Idris et al. [3•], Hoornweg and Bhada-Tata [4], and Rajoo, et al. [5•] classified landfilling sites as open dumps and engineered landfills. Idowu et al. [6] also used similar classification system. The sites where there is no environmental protection and control are classified as open dumps. Engineered landfills are characterized with proper location and design, compaction of waste, use of daily cover and leachate, and gas and odor control systems. The engineered landfills are equipped with onsite leachate treatment and post-closure management plan.

MSW in landfills undergo complex degradation by means of chemical, physical, and biological processes. The percolation of rainwater through waste results in leaching of degraded matter [7•]. Landfill leachate is the main byproduct of the MSW degradation process [8]. Thus, "landfill leachate is defined as the liquid effluent generated from rainwater percolation through solid waste disposed of in a landfill, as well as the moisture present in the waste and the degradation products of residues" [9••]. The leachate quantity is mainly determined by precipitation, evapotranspiration, surface runoff, groundwater infiltration, and the degree of compaction within landfill [10••].

Leachate comprise of four types of pollutants: dissolved organic matter (organic carbon, fatty acids), inorganic compounds (chlorides, ammonium, phosphates, nitrates), heavy metals (copper, zinc, lead, mercury), and xenobiotic organic compounds (XOCs) (benzene, phenols, phthalates) [11•, 12]. In recent studies, landfill leachate is identified as one of the main sources of emerging contaminants (EC). As landfills become the most common disposal practice for MSW, landfills receive EC of different origins [13••].

The leachate composition mainly depends on the age of the landfill, solid waste composition, climatic conditions, temperature, hydrological conditions, and landfill operation practices [7•, 14•, 15••, 16, 17•]. The literature reviews currently available on landfill leachate can be classified as reviews on leachate characteristics [18••], reviews on factors influencing leachate characteristics [15••], reviews on leachate treatment methods [19, 20•], and combination of these topics [21•, 22••]. These reviews take into account leachate from disposal sites all over the world. Studies on leachate have mostly considered countries like China [23•], the USA, and European countries which are located in the temperate region [22••]; thus, data from temperate region was analyzed. Studies that focused on leachate from tropical landfills and dumpsites are limited.

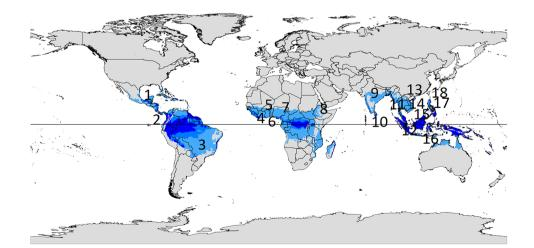
Considering the lack of reviews on tropical leachate, the objectives of this review focus on the variations of the landfill leachate characteristics with the age, climatic conditions, and landfill operating practices in tropical region. Leachate pollution index for the sites investigated was calculated using the data available in the literature, and the correlation between leachate characteristics was analyzed. Understanding the composition of leachate is essential for predicting the long-term effects of landfills. It allows for proposing alternative treatment methods for leachate from tropical landfills.

Types of Sites

The literature search concentrated on landfills and dumpsites in tropical climates to achieve the aims of the study. Studies published in databases such as Scopus and Science Direst were used, and published data from 228 leachate samples from 145 landfills and dumpsites in the tropical region were analyzed. The locations of countries from which these samples were taken are shown in Fig. 1. The types and further details on sites are given in the "Data Collection".

Temperature and precipitation have shown significant effect on leachate production; therefore, data were initially classified based on them. To categorize the locations into climatic zones, the Köppen-Geiger climate classification method was used, which is the most widely used method [24]. The Köppen climate classification categorizes climates into five major categories, with each category subdivided depending on seasonal precipitation and temperature trends: A (tropical), B (dry), C (temperate), D (continental), and E (polar). Tropical climatic condition is characterized by average temperature above 18 °C and considerably high annual rainfall. This tropical climatic region is further subdivided into three subcategories, tropical rainforest climate (AF),

Fig. 1 Locations for leachate samples: (1) Belize (9 samples), (2) Colombia (2 samples), (3) Brazil (15 samples), (4) Ivory Coast (1 sample), (5) Nigeria (41 samples), (6) Ghana (11 samples), (7) Cameroon (1 sample), (8) Ethiopia (9 samples), (9) India (29 samples), (10) Sri Lanka (20 samples), (11) Thailand (2 samples), (12) Indonesia (8 samples), (13) Laos (2 samples), (14) Cambodia (2 samples), (15) Vietnam (8 samples), (16) Malaysia (60 samples), (17) Philippines (2 samples), (18) Taiwan (4 Samples)



tropical monsoon climate (AM), and tropical savanna climate (AW), based on average monthly rainfall [24–26].

Types of Sites

The locations investigated are classified according to (i) the climatic zone in which they are located, (ii) the mode of operation of the site, and (iii) the age of the site, which were taken into account for sites analysis. Figure 2a shows the number of samples from open dumps sites (OD) and engineered landfills (LF) that are in operation in various climatic zones that were considered in this review. More LF than OD are in operation in the AF zone. This tendency has reversed in the drier AW zone, where there are more OD and fewer LFs. Figure 2b demonstrates that the majority of the sites investigated in tropical region are older than ten years, whereas the number of studies on young and intermediate sites is significantly lower.

A landfill, during its life time, passes through four phases; aerobic phase, acetogenic phase, methanogenic phase, and stabilization phase [27••]. During these periods, characteristics of leachate such as pH, BOD₅, COD, NH₄⁺-N, heavy metal concentration, and biodegradability vary and considering the ranges of values of these parameters, leachate is classified into stages as young leachate (age below 5 years), intermediate leachate (age between 5 and 10 years), and old leachate (age over 10 years). Table A.1 shows the general ranges of values reported for the parameters during the different stages of leachate. The high BOD/COD ratio (more than 0.5) of leachate produced in young landfills is

an indicator of leachate biodegradability. As amino acids are released during the degradation of organic molecules, they are present in young landfill leachate. Leachate from old landfills is high in ammonia nitrogen because the nitrogenous fraction of biodegradable substrates is hydrolyzed and fermented. The change in organics and ammonia nitrogen over time could have a big impact on leachate treatment. Leachate comprises a variety of toxins that is harmful to life and affects the ecosystem, regardless of landfill age. Due to its high nutritional content, it can accelerate algal growth, reduce dissolved oxygen in the receiving water, and have a harmful effect on aquatic life [7•].

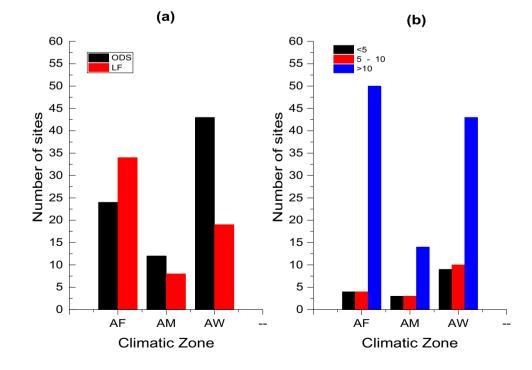
Considering the distribution of the sites, for the analysis of data, the sites are categorized based on three climatic zones, AF, AM, and AW, mode of operation as LF and OD, and the age of site as less than ten (Y) and greater than ten (O). Thus, for the purpose of analysis, the sites under consideration are categorized into 12 groups as shown in Table A.2. The number of samples from open dumpsites of young age was low as the solid waste management is moving from open dumpsites to sanitary landfills. Most of the young disposal facilities can be categorized as sanitary landfills.

Leachate Characteristics

Organic Parameters

Observing the Boxplot diagrams in Fig. 3a and b, it can be seen that both the BOD_5 and COD values follow a similar

Fig. 2 Number of sites considered for the analysis **a** according to mode of operation and **b** according to age of the site, with climatic zone



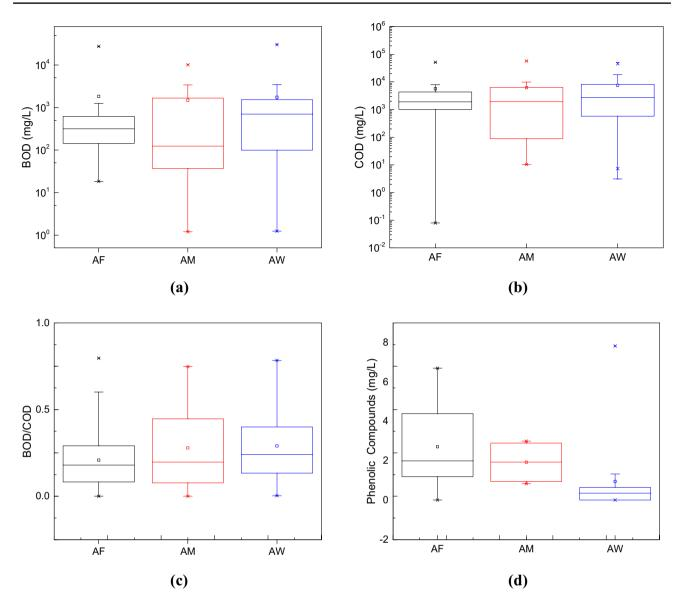


Fig. 3 Variation of organic characteristics in different tropical climates (AF, tropical rainforest climate; AM, tropical monsoon climate; AW tropical savanna climate)

trend in all the climatic zones considered. Both BOD₅ and COD values are distributed over a wide range in AM compared to the other two zones. The mean BOD₅ values were 2435.16 mg/L, 3455.77 mg/L, and 2127.79 mg/L in AF, AM, and AW zones, respectively. The mean COD values were 7985.1 mg/L, 6185.17 mg/L, and 7504.32 mg/L, respectively. There is no particular trend in the BOD₅ value or COD value across the climatic conditions analyzed. However, Table A.3 shows that the BOD₅ values of old engineered landfills are relatively smaller with values of 159 mg/L in AM/LF/O and 531 mg/L in AF/LF/O. The COD value in old engineered landfills with 1813 mg/L and 2712 mg/L in AM/LF/O and AF/LF/O respectively. These low BOD₅

and COD values of old landfill sites attribute to the degradation of organics over the time. The BOD_5 and COD values of open dumps have not reduced to an extent as those from landfills with the age owing to the fact that open dumps continues to receive waste continuously releasing new leachate.

Table A.3 shows that the BOD/COD ratios of the young leachates are higher than the old leachates in each zone. The proportions of biodegradable organics in leachate are represented by the BOD/COD ratio. Due to the quick decomposition of biodegradable waste, BOD concentrations decline in higher rate than COD with time. As a result, the BOD/COD ratio is used to determine the age of landfills. BOD/COD ratios of leachate from new waste disposal facilities (WDFs) are in range of 0.5–1.0, and those from old leachates

are less than 0.1 [27••]. Due to their complicated molecular architectures, XOCs present in landfill leachate are typically difficult to extract using traditional leachate treatment systems [28]. Even when present in low concentrations, XOCs are hazardous to the ecology and natural environment, and they are rarely regulated. Among them, phenolic compounds (Ph.Cs) are commonly found in landfill leachate [29]. However, their presence has been rarely measured in the studies conducted in the tropical region. Out of the available data from the zone, by observing Fig. 3d, it can be seen that XOCs values are ranging from 0 to 6 mg/L in AF, 1 to 3 in AM and 0.95 in AW. Under aerobic conditions, Ph.Cs degrade rapidly, whereas under anaerobic conditions, the degradation is ambiguous $[30, 31^{\circ},$ 32••]. As a result, low Ph.Cs concentrations are attributed to aeration at WDFs. It has been discovered that aeration has a significant effect on increase of the decomposition of hazardous compounds such as phenols [5•].

Inorganic Parameters

Young landfill leachate showed a pH of less than 6.5, whereas old landfill leachate showed a pH higher than 7.5. It was also reported that leachates with high concentration of volatile fatty acids(VFAs) have low pH [33]. The pH of stabilized leachate is ranging between 7.5 and 9 [34]. During the anaerobic degradation of the wastes, the pH of leachate becomes alkaline due to the decrease in the concentration of partially ionized free volatile fatty acids which are being used up by the methane producing bacteria $[35 \bullet \bullet]$. Furthermore, pH of leachate tends to increase gradually with time from slightly acidic towards alkaline values as the site gets older and more stabilized. Figure 4a shows that pH of zone AM is within larger range that of zones AF and AW. Table A.3 illustrates that the average pH of all types of sites are above 7 apart from AM/OD/O where it is 6.7. This observation is contradicting to the fact that young leachate has pH below 6.5 due to presence of higher concentrations of volatile fatty acids. The higher pH values in relatively younger WDF indicate the short acidic phase and early methanogenic phase. The higher temperature that tropical landfills and dumpsites exposed compared to the sites from cold regions causes accelerated bacterial growth and chemical reaction rates resulting in early methanogenic phase.

The majority of total nitrogen is made up of ammonium. In comparison to soluble organics, the release of soluble nitrogen from waste into leachate occurs over a longer period of time [31•]. The amount of ammonia nitrogen, a common element of landfill leachate due to biological breakdown of amino acids and other organic nitrogenous materials, is measured in NH_4^+ -N. The sum of organic nitrogen and ammonia nitrogen is known as total Kjeldahl nitrogen (TKN). NH_4^+ -N appears to be the element which exists the longest in leachate due to the stability in anaerobic conditions, and it is thus utilized

to estimate landfill contamination potential. Higher levels of NH_4^+ -N have also been linked to eutrophication and a reduction in dissolved oxygen.

Figure 4b shows that zone AM has ammonia values over a wider range than AF and AW. Table A.3 depicts that ammonia concentrations in younger landfills are higher than those of older landfills. Data from young landfills and dumpsites from AF and AM zones showed higher average ammonia concentrations than old sites. However, in AW zone, this trend is seen only in engineered landfills, whereas old leachate from open dump sites from AW had higher ammonia concentrations (716 mg/L) than younger leachate from same zone (14 mg/L). This variation could be due to low data availability. Only four NH₄⁺-N measurements were available for the old open dump sites out of 13 sites considered for the category.

Inorganic salts and dissolved organics make up the majority of TDS. The quantity of TDS represents the degree of mineralization, and a higher TDS concentration might alter the receiving water's physical and chemical properties. By altering the ionic composition of water, a rise in salinity owing to an increase in TDS concentration also increases toxicity. Similar to those of ammonia, TDS is scattered over a wide range in AM that AF and AW (Fig. 4c). Table A.3 shows that TDS values of old leachate from both landfills and open dump sites from AM have lower TDS values of 7400 mg/L and 3015 mg/L respectively. Those of young leachate from landfills and open dump sites in AM have high TDS of 14490 mg/L and 17850 mg/L respectively. TDS levels represent the degree of mineralization. As the acidity of the landfill decreases, the dissolving of ions decreases. As a result of this, TDS decreases with age [31•].

Chloride (Cl⁻) in leachate is extremely mobile, inert, and non-biodegradable under all conditions. As a result, it can be employed as a powerful indicator of pollution as well as a leachate plume tracer element [32••, 36••]. High levels of chlorides in leachate can be caused by the presence of considerable volumes of soluble salts from probable anthropogenic sources like kitchen waste from residences, restaurants, and hotels [32••]. Figure 4d shows the average Cl⁻concentration in AF, AM, and AW to be 2290 mg/L, 3235 mg/L, and 2220 mg/L respectively. The highest average concentration of chloride can be observed from AM/LF/Y as 4338 mg/L (Table A.3). Lowest average of chloride concentration is reported from AF zone with values 1453 mg/L from old leachate from landfills. The high Cl⁻ content of leachate is most likely due to pollution sources such as domestic effluents, fertilizers, and septic tanks, as well as natural sources such as rainfall [37].

Heavy Metals

Heavy metal concentrations in landfill leachate are on average rather modest. Heavy metal concentrations in landfills

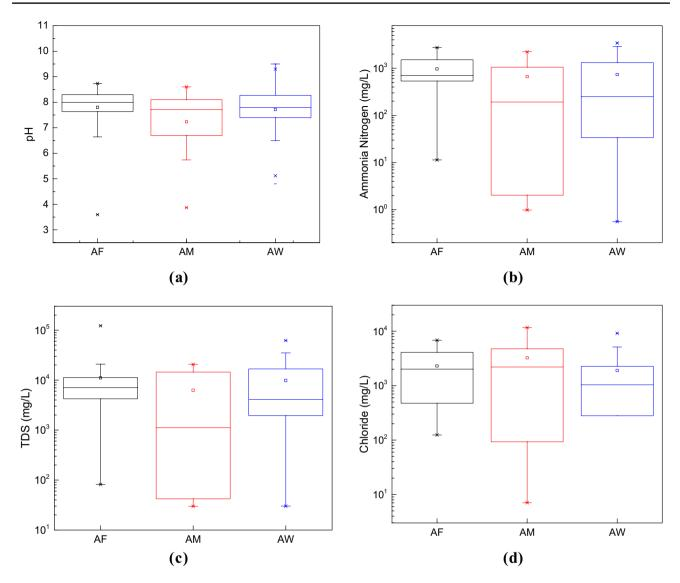


Fig. 4 Variation of inorganic characteristics in different tropical climates: a pH, b ammonia nitrogen, c TDS, and d chloride

are usually greater in the early phases due to higher metal solubility as a result of low pH induced by organic acid generation [38]. Because of the pH rise in later stages, metal solubility decreases, causing a quick drop in heavy metal concentrations, with the exception of lead, which forms a highly heavy complex with humic acids [39].

The presence of iron (Fe) is usually due to the dumping of metal waste and tin-based waste, among other heavy metals. Figure 5a shows Fe concentrations in the different climatic regions considered. The average concentrations of Fe in AF, AM, and AW zones are 35, 39, and 18 mg/L, respectively. Considering the age and type of WDF, high concentrations of Fe are reported for AF/LF/Y (57.22 mg/L), AF/OD/O (40.15 mg/L), AM/LF/Y (33.31 mg/L), AM/OD/O (43.25 mg/L), and AW/LF/Y (20.43 mg/L). The trend in Fe concentrations for AF/LF/O (7.18 mg/L), AM/LF/O

(6.75 mg/L), and AW/LF/O (5.87 mg/L) indicate that old leachate from engineered landfills have lower Fe concentrations owing to the fact that with age, heavy metal dissolution reduce.

All the types of sites analyzed have similar trend when it comes to presence of copper (Cu) (Fig. 5b). Figure 5e shows that lead (Pb) also follows similar trend to Cu in all the three climatic regions. By observing Table A.3, it can be seen that the values also fall in a similar range for both. However, the concentration of mickel (Ni) in old leachate from both engineered landfills and open dump sites from AM zone reported were extremely of high values of 66 mg/L and 27 mg/L, respectively, whereas the Ni concentration is below 1 mg/L in all the other cases studied. The disposal of Ni containing batteries is identified as the source for Ni in landfill leachate [32••].

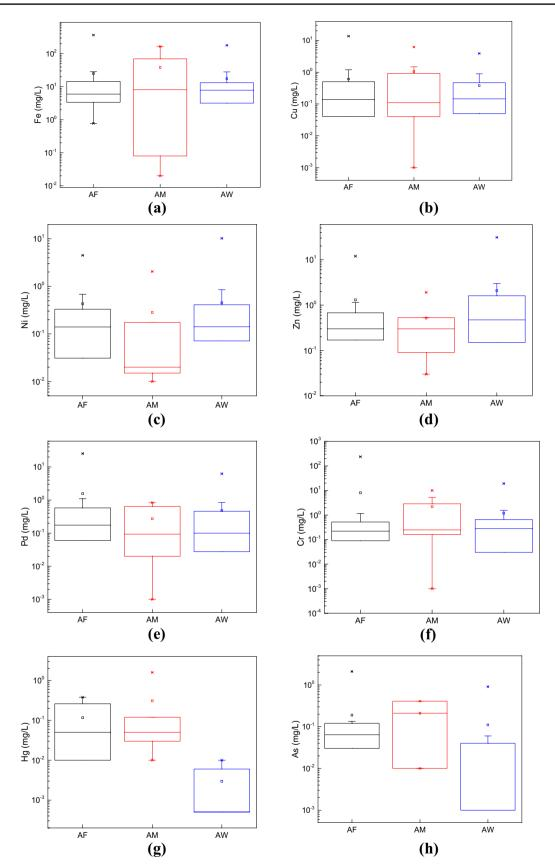


Fig. 5 Variation of heavy metal characteristics in different tropical climates: a Fe, b Cu, c Ni, d Zn, e Pd, f Cr, g Hg, h As

Both Fig. 5d and the Table A.3 show that Zn concentration in leachate from AW is higher than the Zn concentration from AF and AM with highest average concentration reported from OD with values 2.86 and 2.80 mg/L from young and old leachate respectively. The Zn concentration is lowest from AF/LF/Y (0.2 mg/L). Zn might have originated from batteries and fluorescent lamps dumped in landfills. Paint solvents and preservatives for wood cause chromium (Cr) to present in landfill leachate [32••].

Data on arsenic (As) and mercury (Hg) are limited for tropical landfills and open dump sites. Figure 5g and h show that the average concentrations are below 1 mg/L. As results from the electronic waste such as computer chips, circuit boards, liquid crystal displays, and fertilizers.. Hg in landfill leachate comes from fluorescent and other lights, batteries, electrical switches and relays, barometers, and thermometers, among other things.

Correlation Between Parameters

This section discusses the correlation between leachate quality parameters obtained using statistical analysis using Microsoft Excel by using the formula given by Eq. (1):

$$r = \frac{\sum (x_i - \overline{x})(y_i - \overline{y})}{\sqrt{\sum (x_i - \overline{x})^2 \sum (y_i - \overline{y})^2}}$$
(1)

where *r* is the correlation coefficient, x_i is the value of the *x* variable in a sample, *x* is the mean of the values of the \overline{x} variable, *x* is the value of the y_i variable in a sample, and *y* is the mean of the values of the \overline{y} variable.

A preliminary descriptive technique for evaluating the degree of correlation and understanding the link between the variables involved is correlation analysis. The correlation matrix for the eighteen leachate parameters is shown in Table A.4. Some of these indicators have a statistically significant correlation, indicating that they are linked.

The concentrations of BOD_5 and COD in the leachate showed a strong positive correlation among them with correlation coefficient of 0.81, which is typical being indicators of organic pollutants. BOD_5 and COD showed positive correlation with TKN as well, where the correlation coefficients are 0.76 and 0.72, respectively. The positive correlation among BOD and COD with As is another important finding by the analysis.

Phenolic compounds have positive correlation with heavy metals and TDS. The correlation coefficient between TDS and Ph.C. is 0.69, and the coefficient between Hg and Ph.C. is 0.9. High positive correlation with coefficient 0.86 was found between TC and AS as well. The positive correlation between TKN and NH_4^+ -N is obvious as NH_4^+ -N is included within TKN. Further, high positive correlation was observed

between TDS and TKN, Cl⁻, and Fe also with coefficient being 0.56, 0.72, and 0.52, respectively.

Another significant finding from the correlation analysis is correlation that is shown by pH with most of the other considered parameters. pH, for example, has a negative correlation with organic indicators. The correlation with parameters such as BOD (-0.43), and COD (-0.32) were negative. Similarly, numerous heavy metals, such as Cu, Ni, Zn, Cr, As, and CN, were negatively correlated with pH. This reveals a strong link between the pH of the leachate and the concentration of heavy metals. As pH levels drop, the solubility of certain metals increases. The influence of pH on heavy metals mobility in leachate is clear. According to Tałałaj et al. [27••], a rise in pH produces a drop in concentrations of Hg, Pb, and Cd. TC also shows a negative correlation with most of the other parameters considered.

Presence of Emerging Contaminates in Landfill Leachate in Tropical Countries

Emerging contaminants (ECs) are compounds that have recently been shown to occur widely in the environment and have been identified as posing a potential environmental or public health risk, but there is insufficient data to assess their risk $[13 \bullet \bullet]$. Although wastewater has been extensively studied as the primary source of EC in the environment, little attention has been paid to landfill leachate as a potential source of these compounds [40]. Studies that assessed (or reported) the presence of ECs in landfill leachate are limited [13••, 23•, 41•, 42•] especially in the context of tropical countries; a study on EC in landfill leachate is rare. Yi et al. [43] presented the first information on the presence of selected ECs in raw leachate from a 16-year-old Singapore closed landfill site. Therefore, the emerging contaminates that have been studied outside the tropical zone are also used here.

Emerging contaminants found in landfill leachate can be identified under poly-fluorinated compounds (PFC), pharmaceuticals and personal care products (PPCP), aliphatic alcohols and ethers, aldehydes and ketones, aliphatic acids and esters, aromatic carboxylic acids and ethers, alkanes and cycloalkanes, benzthiazoles, benzene derivatives, drugs and metabolites, non-steroidal anti-inflammatory drugs, pesticides, phthalic acid esters, phosphoric acid derivatives, phenolic compounds, sulfur containing compounds, sulfonamides, and terpenoids [44•].

Over the last few decades, high concentrations of EC have been widely reported in various landfill leachates $[23\bullet, 44\bullet]$. For example, Clarke et al. [45] examined ten EOCs (e.g., carbamazepine, fluoxetine) in landfill leachates collected from five MSW landfills in the USA. They discovered that the concentrations were in the range of 6.9–143 g/L. In Singapore, raw leachates from a 15-year-old closed landfill contained 15 PPCPs and EDCs at concentrations of up to $474 \ \mu g/L$ [43].

Due to lack of data on EC from tropical region, further analysis is not performed on EC.

Leachate Pollution Index (LPI)

LPI combines different physical, chemical, and biological leachate parameters to get an indicative value $[32 \bullet \bullet, 46]$. Based on number of leachate parameters, an indicative value in range of 5 to 100 is obtained using weights (wi) and sub-indices (pi). LPI is a useful tool for assessing the contamination potential of various landfill sites at any given time [47].

LPI was utilized by Munir et al. [48] to aid WDF managers and decision-makers in identifying the level to which leachate poses an environmental danger. In addition, LPI is utilized to trace changes in landfill leachate pollution over time. LPI-identified leachate contamination patterns can help enhance treatment plant design and allow post-closure monitoring in comparable situations [46]. Abunama et al. [32••] utilized the LPI to compare the leachate polluting potentials of various landfills across the world. Other possible LPI uses include rating landfills based on their propensity for leachate pollution; facilitating resource allocation for landfill cleanup; and improving more stringent leachate standards, research and development, and public awareness [32••].

Kumar and Alappat $[49 \bullet \bullet]$ evaluated and compared many aggregation functions focusing to obtain best formula for expressing LPI. The LPI estimation includes finding the sub-index scores (pi) for all of the leachate parameters based on their concentrations using the sub-index score figures [36••].

The LPI is calculated according to Eq. (2) as follows:

$$LPI = \sum_{i=1}^{m} w_i p_i \tag{2}$$

where w_i is the weight for the ith pollutant p_i is the sub-index value of the ith leachate pollutant variable, and *m* is the number of leachate pollutant variables used in calculating LPI.

However, if leachate parameters are unavailable, the LPI may be approximated using the known values, as shown in Eq. (3):

$$LPI = \frac{\sum_{i=1}^{m} w_i p_i}{\sum_{i=1}^{m} w_i}$$
(3)

There are primary eighteen leachate pollutant metrics that make up the total LPI. Each of these characteristics was given a weight (wi) considering the extent of importance of a pollutant. These represent the relative relevance of each pollutant parameter on the total polluting potential of the leachate. Used parameters and the respective weightages are given in Table A.5. The sub-index (p_i) curves from [36••] were used to determine the connection between p_i values and matching concentrations. The p_i curves for the 18 leachates were discovered in Kumar and Alappat, and they varied from 5 to 100. The LPI estimation requires estimating the pi for all of the leachate parameters based on their concentrations using the sub-index score numbers. [36••].

Figure 6 illustrates the leachate contamination potential in terms of LPI for the categories identified in this study. Considering the overall figures, the AM/LF/Y has the highest LPI of 35.2. The lowest LPI resulted from AW/OD/Y with value of 15.76. Comparing the LPI based on the climatic zones, leachate from AM zone has higher pollution potential. The LPI of AW and AF are lower compared to the AM.

In comparison, the LPI in AF and AM, the open dump sites show higher LPI than engineered landfills. This is obvious as the engineered landfills takes better precautions to reduce the possible pollution from leachate to the environment. The findings of Vaccari et al. [18••] agree with the LPI trends in open dump sites and engineered landfills from AF and AM where they have stated that the leachate pollution potential of the open dump sites are higher than that of engineered landfills. However, this is not the case in AW zone. In the AW zone, the average LPI from engineered landfills is greater than that of open dumpsites. Abunama et al. [32••] have also come across with such trend for LPI from open dump sites and engineered landfills and state that it is due to the fact that leachate from open dumpsites get diluted which can result in reduction of the overall pollution potential. Similar to the trend observed for the type of landfill facility considered, the LPI for young leachate is higher in both the AF and AM in both open dump sites and engineered landfills. This is in agreement with the fact that the age has an effect on pollution potential of the leachate. The degradation of waste matter over the time causes lower strengths of leachate during older ages than younger age. Figure 6 shows this clearly for sites in AF and

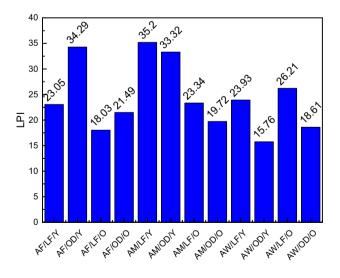


Fig. 6 Variation of average LPI of leachate across different types of sites considered

AM. However, contradicting results were observed in AW as in the case of method of operation. In AW, the older leachate has shown higher pollution potential.

Leachate Treatment

To comprehend the varying performance found in treating landfill leachate using biological, physical, or physicochemical approaches, adequate information of landfill leachate characteristics is essential. Common landfill leachate treatment methods utilized are identified in Fig. 7. Leachate treatment methods can be classified as biological treatment methods, physical and chemical treatment methods and combined treatment methods [10., 50., 51.]. Apart from these, leachate channeling methods which include recycling of leachate and combined treatment with domestic sewage also practiced as a method to reduce the pollutant load in landfill leachate [19, 50.].

The metabolic activities of microorganisms result in the biological breakdown of pollutants. Biological approaches

are often employed to remove nutrients (e.g., ammonia) and organic compounds due to their cost effectiveness; yet, such procedures may not be able to effectively remove heavy metals and non-biodegradable organics [21•]. Based on whether the biological processing medium requires oxygen, biological purification techniques can be classified as aerobic or anaerobic [51•]. Conventional activated sludge processes (CASP) [52•], sequencing batch reactor (SBR) [53•, 54•], rotating biological contactor (RBC) [27••], and moving bed biofilm reactor (MBBR) [55•] can be identified under aerobic biological methods that can used to treat landfill leachate. Anaerobic filters [56], upflow anaerobic sludge blanket reactor (UASBR) [57•], are among the widely used anaerobic methods.

Chemical precipitation [58•], advanced oxidation process (AOP) [59•], coagulation-flocculation [60•], membrane filtration [61•], ion exchange, adsorption [62•], and electrochemical treatment [63•] are among the physical–chemical methods investigated for landfill leachate treatment.

For leachates of high BOD/COD ratio, a biological treatment procedure is often preferable [64]. The limited

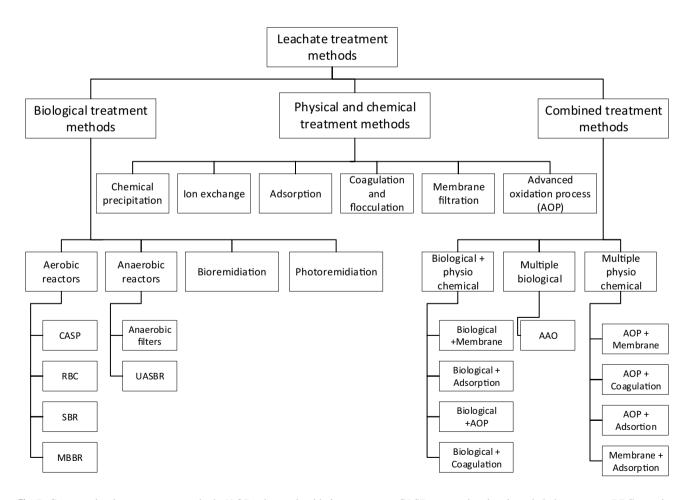


Fig. 7 Common leachate treatment methods (AOP, advanced oxidation processes; CASP, conventional activated sludge process; RBC, rotating biological contactor; SBR, sequencing batch reactor; MBBR, moving bed biofilm reactor; AAO, anaerobic anoxic aerobic process)

Table 1 Leachate treatment options used in tropical countries

technologycolspan="6">efficiencyBOD (mg/L)COD (mg/L)BOD/(cols NH_+N(mg/L)efficiencyBioremediationUsing garbage enzymeIndiaNDNDNDNDNDCOD 67%[6%]ConstructedUsing Colocasia esculentia, Cynerium sogitation, and Heliconia pitacorumColombia RazilND626NDNDNDCOD 67%[6%]Anaerobic reactorAnaerobic sequencing batch biofilm reactorBrazilND856NDNDNDCOD 11% Ammonia 96%[69]Acrobic reactorAerobic sequencing batch reactor (ASBR)MalaysiaND3200ND1800COD 73% Ammonia 96%[70] Ammonia 96%AOPFenton process (ZaCl4)MalaysiaND10,516NDNDNDCOD 79% Ammonia 96%[71] AOPAOPVermicultie/coonationBrazilNDNDNDNDNDCOD 77% Ammonia 91%[73]AOPVermicultie/coonationBrazilNDNDNDNDNDCOD 77% Ammonia 91%[74]Coagulation/ flocculationRed earth as coagulant of clocatiantMalaysia598930.07531COD 55% Ammonia 91%Coagulation/ flocculationRed earth as coagulant of doculationMalaysia10330360.04794COD 62% Ammonia 43%Cool 51% figure (SorWO)/zoelie<	Treatment technology	Conditions used	Country/ zone	Influent conditions				Removal	References
Biore diation enzymeUsing garbage enzymeIndiaNDNDNDNDND(D1)Constructed wetlandUsing Colocasia esculenta, Cynerium, and Helconia sequitatorumColombiaNDC26NDNDCDD 67%[68•]Anaerobic reactor 				BOD (mg/L)	COD (mg/L)	BOD/COD	NH4 ⁺ -N (mg/L)	efficiency	
enzymeConstructed wetland esculenta, Gyneriam asgittatorn, and psittacorumColombia NDNDNDCOD 67%[68•]Anaerobic reactor batch biofilm reactorBrazil naerobic sequencing batch biofilm reactorNDNDNDCOD 71%[69]Aerobic reactor Acrobic sequencing batch reactor (ASBR)Brazil NDNDNDNDCOD 43% Ammonia 96%[70•]Aerobic reactor Application otation tractor (ASBR)NDNDNDNDND[70•]Aoropic catalyst (ZCI4)Malaysia NDNDNDNDNDCOD 79% Ammonia 96%[71]AOP (ZCI4)Fenton process (ZCI4)Malaysia NDNDNDNDCOD 79% Ammonia 79%[71]AOP (ZCI4)Vermiculite/ozonation (ZCI4)Brazil MalaysiaNDNDNDCOD 79% Ammonia 79%[71]AOP (ZCI4)Vermiculite/ozonation (ZCI4)Brazil MalaysiaNDNDNDCOD 17% Ammonia 79%[74]Cogulation/ flocculationCongulatin (Cogulation)Tamin-based natural MalaysiaNDNDNDNDCOD 67% Ammonia 91%[75]Coagulation/ flocculationColoration (SeWO)/zeoliteBrazil (AMMonia 143%13030360.04794COD 67% Ammonia 91%[76]Coagulation/ (SeWO)/zeoliteBrazil (SeWO)/zeolite13412550.11355COD 67% Ammonia 90% + Ammonia 90% +	Biological treatm	ent methods							
wetland sigilitatina, and Heliconia Istitacorumsec.alerita, Gynerium, and Heliconia Istitacorumsec.alerita, Gynerium, and Heliconia Istitacorumsec.alerita, Gynerium Sittacorumsec.alerita, Gynerium Sittac	Bioremediation	00 0	India	ND	ND	ND	ND		[67]
batch biofilm reactorMalaysiaND3200ND1800COD 43% Ammonia 96%[70•]Aerobic reactor batch reactor (ASBR)ND3200NDNDNDNDNDNDNDNDNDNDNDNDNDNDNDAOPFenton processMalaysiaND10.516NDNDCOD 79%[71]AOPOzone/catalystMalaysia23431250.071674COD 88% Ammonia 79%[72•] Ammonia 79%AOPVerniculite/ozonationBrazilNDNDNDNDCOD 17%[73]AdsorptionSilca nanoparticeIndiaND19.691NDNDCOD 55%[75] Ammonia 91%Coagulation/ flocculationcogulantMalaysia598930.07531COD 55%[76]Coagulation/ flocculationcolumn cogulantMalaysia100NDNDNDNDNDCoagulation/ flocculationcolumn congulantMalaysia100NDNDNDNDNDNDCoagulation/ flocculationed earth as coagulant oxidation (conculationMalaysiaNDNDNDNDNDNDNDCoagulation/ flocculationed earth as coagulant oxidation (conculationMalaysiaNDNDNDNDNDNDNDCoagulation/ flocculationseeds as flocculationSupercritical waterBrazil<		esculenta, Gynerium sagittatum, and Heliconia	Colombia	ND	626	ND	ND	COD 67%	[68•]
batch reactor (ASBR)Main NameAmmonia 96%ND <nd<nd<nd<nd< th="">NDNDNDPhysical/chemia: treatment methodsAOPFenton processMalaysiaND10,516NDNDCOD 79%[71]AOPOzone/catalystMalaysia23431250.071674COD 88%[72•] Ammonia 79%AOPVermiculite/ozonationBrazilNDNDNDNDCOD 17%[73]AdsorptionSilica nanoparticleIndiaND19,691NDNDCOD 57%[74]Coagulation/ flocculationTannin-based naturalMalaysia598930.07531COD 55%[75]Coagulation/ flocculationPolyaluminiumMalaysia13030360.04794COD 62%[76]flocculationchloride and Dimocarpus longan seeds as flocculationNDNDNDNDAmmonia 43%[77]Coagulation/ flocculationRed earth as coagulantMalaysiaNDNDNDNDAmmonia 43%[77]ADP/adsorption (ion-exchange) ciddation membrane membraneServelServelServelServelServelServelADP/coagulation/ membraneIntegration of and coagulationBrazil13412550.11355COD 90% + Ammonia 43%[79•]ADP/coagulation/ membraneIntegration of and coagulationBrazil20983181<</br></br></nd<nd<nd<nd<>	Anaerobic reactor	batch	Brazil	ND	856	ND	ND	COD 71%	[69]
NDNDNDNDNDNDPhysical/chemic-treatment methodsAOPFenton processMalaysiaND10,516NDNDCOD 79%[71]AOPOzone/catalyst (ZrCl4)Malaysia23431250.071674COD 88% (Ammonia 79%)[73]AOPVernicultic/zonationBrazilNDNDNDCOD 17%[74]AdsorptionSilca nanoparticleIndiaND19,691NDNDCOD 75%[75]AdsorptionSilca nanoparticleMalaysia598930.07531COD 62%[76]Goagulation/ flocculationPolyaluminium chloride and Dimocarpus longan seeds as flocculationNalaysia13030360.04794COD 67% Ammonia 43%[77]Coagulation/ flocculationPolyaluminium chloride and Dimocarpus longan seeds as flocculationRalaysia130NDNDNDCOD 67% Ammonia 43%[77]Coagulation/ flocculationRel arth ac coagulant (KWO)/zeoliteBrazil13412550.11355COD 74% Ammonia 43%[79]ADP/coagulation index coagulationBrazil209831810.66963CDP 90%+ Ammonia 90%+[79]ADP/coagulation index coagulationIndex and coagulationNDNDNDNDNDNDNDADP/coagulation index coagulationIndex and coagulationIndex and coagulationSize	Aerobic reactor	batch	Malaysia	ND	3200	ND	1800		[70•]
AOP AOP AOPFenton processMalaysiaND10,516NDNDCOD 79%[71]AOPOzone/catalyst (ZrCl4)Malaysia23431250.071674COD 88% (Zmamonia 79%)[72-] Ammonia 79%]AOPVerniculite/ozonationBrazilNDNDNDNDCOD 17%[73]AdsorptionSilica nanoparticleIndiaND19,691NDNDCOD 57%[75] Ammonia 79%Coagulation/ flocculationTannin-based naturalMalaysia598930.07531COD 55%[75] Ammonia 91%Coagulation/ flocculationTojaguna seeds as longan seeds as longan seeds as longan seeds as locculationPolyaluminium chloride and Dimocarpus longan seeds as longan seeds as locculationNDNDNDCOD 67% Ammonia 43%[77]AOP/adsorption (ion-exchange)Supercritical water and coagulationBrazil13412550.11355COD 74%[78-]AOP/coagulation/ membraneElectro oxidation and coagulationBrazil209831810.66963COD 90% + Ammonia 90% +[79-] Ammonia 90% +Coagulation/ membraneIntegration of ultrafiltration membrane processIndiaNDNDNDNDND80-]				ND	ND	ND	ND		
AOPOzone/catalyst (ZrCl4)Malaysia23431250.071674COD 88% Ammonia 79%[72•] Ammonia 79%AOPVermiculite/ozonationBrazilNDNDNDNDCOD 17%[73]AdsorptionSilica nanoparticleIndiaND19,691NDNDNDCOD 77%[74]Coagulation/ flocculationTannin-based natural coagulantMalaysia598930.07531COD 55% Ammonia 91%[75] Ammonia 91%Coagulation/ flocculationPolyaluminium chloride and Dimocarpus longan seeds as flocculantNDNDNDNDCOD 62%[76]Coagulation/ flocculationRed earth as coagulantMalaysiaNDNDNDNDNDAmmonia 43%[77]Coagulation/ flocculationSupercritical water oxidation (so-exchange)Supercritical water oxidation (ScWO)/zeoliteBrazil13412550.11355COD 74%[78•]AOP/ coagulationElectro oxidation and coagulationBrazil209831810.66963COD 90% + Ammonia 90% +[79•] Ammonia 90% +Coagulation/ indexculationIntegration of and coagulationIndiaNDNDNDNDNDIurbidity 73%[80•]	Physical/chemica	l treatment methods							
(ZrCl4)Ammonia 79%AOPVermiculite/ozonationBrazilNDNDNDNDCOD 17%[73]AdsorptionSilica nanoparticleIndiaND19,691NDNDCOD 77%[74]Coagulation/ flocculationTannin-based natural coagulantMalaysia598930.07531COD 55%[75] Ammonia 91%Coagulation/ flocculationPolyaluminium chloride and Dimocarpus longan seeds as flocculantMalaysia13030360.04794COD 62%[76]Coagulation/ flocculationRed earth as coagulantMalaysiaNDNDNDNDCOD 67% Ammonia 43%[77] Ammonia 43%Coagulation/ flocculationSupercritical water oxidation (ScWO)/zeoliteBrazil13412550.11355COD 74%[78•]AOP/ coagulationElectro oxidation and coagulationBrazil209831810.66963COD 90% + Ammonia 90% +[79•]Coagulation/ flocculationIndiaNDNDNDNDTurbidity 73%[80•]	AOP	Fenton process	Malaysia	ND	10,516	ND	ND	COD 79%	[71]
AdsorptionSilica nanoparticleIndiaND19,691NDNDNDCOD 77%[74]Coagulation/ flocculationTannin-based naturalMalaysia598930.07531COD 55%[75] Ammonia 91%Coagulation/ flocculationPolyaluminium chloride and Dimocarpus longan seeds as flocculantMalaysia13030360.04794COD 62%[76]Coagulation/ flocculationPolyaluminium chloride and Dimocarpus longan seeds as flocculantMalaysia13030360.04794COD 62%[76]Coagulation/ flocculationRed earth as coagulantMalaysiaNDNDNDNDCOD 67% Ammonia 43%[77]Coagulation/ flocculationRed earth as coagulantMalaysiaNDNDNDNDCOD 67% Ammonia 43%[77]Coagulation/ flocculationSupercritical water oxidation (co-exchange)Brazil13412550.11355COD 90% + Ammonia 90% +AOP/ coagulation/ membrane filtrationIndiaNDNDNDNDTurbidity 73%[80•]	AOP	•	Malaysia	234	3125	0.07	1674		[72•]
Coagulation/ flocculationTannin-based natural coagulantMalaysia S9598930.07531COD 55% Ammonia 91%[75] Ammonia 91%Coagulation/ flocculationPolyaluminium chloride and Dimocarpus longan seeds as flocculantMalaysia13030360.04794COD 62%[76]Coagulation/ flocculationPolyaluminium chloride and Dimocarpus longan seeds as flocculantMalaysia13030360.04794COD 62%[76]Coagulation/ flocculationRed earth as coagulant MalaysiaNDNDNDNDCOD 67% Ammonia 43%[77] Ammonia 43%Coagulation/ flocculationRed earth as coagulant oxidation (scwO)/zeoliteMalaysiaNDNDNDCOD 67% Ammonia 43%[78•]AOP/ coagulation (scwO)/zeoliteBrazil13412550.11355COD 74% Ammonia 90% +[79•]AOP/ coagulation/ membrane filtrationIntegration of ultrafiltrationIndiaNDNDNDNDMICoagulation/ membrane processIndiaNDNDNDNDMI[80•]	AOP	Vermiculite/ozonation	Brazil	ND	ND	ND	ND	COD 17%	[73]
floculationcoagulantAmmonia 91%Coagulation/ flocculationPolyaluminium chloride and Dimocarpus longan seeds as flocculantMalaysia13030360.04794COD 62%[76]Coagulation/ flocculationRed earth as coagulantMalaysiaNDNDNDNDCOD 67% Ammonia 43%[77]Coagulation/ flocculationRed earth as coagulantMalaysiaNDNDNDNDCOD 67% Ammonia 43%[77]Combined treatmentTerationFazil13412550.11355COD 74%[78•]AOP/adsorption (ion-exchange)Supercritical water oxidation (ScWO)/zeoliteBrazil209831810.66963COD 90% + Ammonia 90% +[79•]Coagulation/ membrane filtrationIntegration of membrane processIndiaNDNDNDNDTurbidity 73%[80•]	Adsorption	Silica nanoparticle	India	ND	19,691	ND	ND	COD 77%	[74]
flocculationchloride and Dimocarpus longan seeds as flocculantNDNDNDCOD 67% Ammonia 43%[77] Ammonia 43%Coagulation/ flocculationRed earth as coagulantMalaysiaNDNDNDNDCOD 67% Ammonia 43%[77] Ammonia 43%Combined treatment methodsSupercritical water oxidation (ion-exchange)Brazil13412550.11355COD 74%[78•]AOP/ coagulationElectro oxidation (ScWO)/zeoliteBrazil209831810.66963COD 90% + Ammonia 90% +[79•]Coagulation/ membrane filtrationIntegration of membrane processIndiaNDNDNDNDTurbidity 73%[80•]	0		Malaysia	59	893	0.07	531		[75]
Animonia 43% Combined treatment methods AOP/adsorption (ion-exchange) Supercritical water oxidation (ScWO)/zeolite Brazil 134 1255 0.11 355 COD 74% [78•] AOP/ coagulation Electro oxidation and coagulation Brazil 2098 3181 0.66 963 COD 90% + Ammonia 90% + [79•] Coagulation/ membrane Integration of ultrafiltration India ND ND ND ND Turbidity 73% [80•]	U	chloride and Dimocarpus longan seeds as	Malaysia	130	3036	0.04	794	COD 62%	[76]
AOP/adsorption (ion-exchange)Supercritical water oxidation (ScWO)/zeoliteBrazil13412550.11355COD 74%[78•]AOP/ coagulation (ScWO)/zeoliteElectro oxidation and coagulationBrazil209831810.66963COD 90% + Ammonia 90% +[79•] Ammonia 90% +Coagulation/ membrane filtrationIntegration of membrane processIndiaNDNDNDNDTurbidity 73%[80•]	U	Red earth as coagulant	Malaysia	ND	ND	ND	ND		[77]
(ion-exchange) oxidation (ScWO)/zeolite AOP/ coagulation Electro oxidation Brazil 2098 3181 0.66 963 COD 90% + [79•] Ammonia 90% + Coagulation/ Integration of India ND ND ND Turbidity 73% [80•] membrane ultrafiltration membrane process	Combined treatn								
and coagulation Ammonia 90% + Coagulation/ Integration of India ND ND ND ND Turbidity 73% [80•] membrane ultrafiltration filtration membrane process		oxidation	Brazil	134	1255	0.11	355	COD 74%	[78•]
membraneultrafiltrationfiltrationmembrane process	AOP/ coagulation		Brazil	2098	3181	0.66	963		[79•]
coagulation	membrane	ultrafiltration membrane process with chemical	India	ND	ND	ND	ND	Turbidity 73%	[80•]
AOP/coagulation UV-based sulfate Malaysia 351 5123 0.07 2700 COD 91% [81•] flocculation radical oxidation process/ coagulation- flocculation	•	radical oxidation process/ coagulation-	Malaysia	351	5123	0.07	2700		[81•]
AOP/adsorption MAC/ozonation Taiwan ND ND ND ND COD 74% [82]	AOP/adsorption	MAC/ozonation	Taiwan	ND	ND	ND	ND	COD 74%	[82]

biodegradability of stabilized landfills, on the other hand, suggests that physical and chemical approaches, such as membrane separation methods, are preferable to biological processes [65•]. While mature leachate can be treated

with physicochemical methods, young leachate requires biological treatments; integration of biological processes and physicochemical approaches has recently been shown to be extremely effective $[10^{\bullet\bullet}]$. Other integrated physicochemical

approaches and combined physicochemical/biological procedures are found to be less effective than combined coagulation-flocculation/nanofiltration and activated sludge/ reverse osmosis, respectively [66••].

Table 1 shows the landfill leachate technologies followed in tropical conditions. The usage of chemical methods, in particular the use of AOP, can be recognized in the context of leachate treatment in tropical countries.

Conclusions

Published data from 228 leachate samples from 145 landfills and dumpsites from 18 countries in the tropical region were analyzed. Tropical climatic zone was considered under 3 sub-regions for the analysis. More than 54% of WDFs in tropical climatic zone are ODs. Considering the sub-regions of the tropical zone, the number of engineered landfills is higher in AF, whereas the number of OD is higher in AM and AW. Considering the age of the sites considered, 75% of the sites are classified as old, whereas on 25% are young. Average BOD₅ values of 2435.16 mg/L, 3455.77 mg/L, and 2127.79 mg/L and average COD values 7985.1 mg/L, 6185.17 mg/L, and 7504.32 mg/L, respectively, were reported from AF, AM, and AW regions. As degradation of organic matter happens over the life time of the leachate, the BOD and COD values from old engineered landfills could be identified as the lowest. However, the BOD and COD values in the open dump sites did not demonstrate a considerable difference with age owing to the fact that open dumps sites receive waste continuously over layers and the leachate being renewed in the course. Inorganic contaminants in terms of NH₄⁺-N, TDS, and Cl⁻ were over a wide range in AM compared to AF and AW regions. Average concentrations for these inorganic pollutants were highest in AF region and lowest in AM region. Higher inorganic pollutant concentrations have been reported for young leachates. Heavy metal concentrations have been modest values with exceptions for Ni in AM region with considerably higher concentrations. BOD and COD, as well as TKN and AN, had a high positive correlation in the correlation study. pH was found to have negative correlations with heavy metals owing to the low solubility of heavy metals at higher pH values. In comparison of the LPI from open dumps and engineered landfills, in AF and AM, the open dump sites show the higher LPI than engineered landfills. LPI for young leachate is higher in both the AF and AM in both open dump sites and engineered landfills. This is in agreement with the fact that the age has an effect on pollution potential of the leachate.

Supplementary Information The online version contains supplementary material available at https://doi.org/10.1007/s40726-022-00222-x. Author Contribution L.M.L.K.B. Lindamulla performed the literature search and data analysis and prepared the first draft of the manuscript. All the authors commented on previous versions of the manuscript and approved the final manuscript.

Funding Open Access funding enabled and organized by CAUL and its Member Institutions.

Compliance with Ethical Standards

Conflict of Interest The authors declare no competing interests.

Human and Animal Rights and Informed Consent This article does not contain any studies with human or animal subjects performed by any of the authors.

Open Access This article is licensed under a Creative Commons Attribution 4.0 International License, which permits use, sharing, adaptation, distribution and reproduction in any medium or format, as long as you give appropriate credit to the original author(s) and the source, provide a link to the Creative Commons licence, and indicate if changes were made. The images or other third party material in this article are included in the article's Creative Commons licence, unless indicated otherwise in a credit line to the material. If material is not included in the article's Creative Commons licence and your intended use is not permitted by statutory regulation or exceeds the permitted use, you will need to obtain permission directly from the copyright holder. To view a copy of this licence, visit http://creativecommons.org/licenses/by/4.0/.

References

Papers of particular interest, published recently, have been highlighted as:

- Of importance
- •• Of major importance
- Osra FA, Ozcan HK, Alzahrani JS, Alsoufi MS. Municipal solid waste characterization and landfill gas generation in kakia landfill, makkah. Sustainability. 2021;13(3):1462.
- 2.•• O'leary P, Tchobanoglous G, Kreith F. Handbook of solid waste management: Landfilling. ed: New York: McGraw-Hill. 2002. This book discusses the solid waste management methods including landfilling and identifies the advantages and disadvantages of methods with problems associated with them.
- 3.• Idris A, Inanc B, Hassan MN. Overview of waste disposal and landfills/dumps in Asian countries. J Mater Cycles Waste Manag. 2004;6(2):104–110. This article highlights the solid waste management methods in Asian countries and has classified typed of landfills based on the operating method.
- Hoornweg D, Bhada-Tata P. What a Waste: A Global Review of Solid Waste Management. Urban development series; knowledge papers no. 15. World Bank, Washington, DC. © World Bank. 2012. https://openknowledge.worldbank.org/handle/10986/ 17388. License: CC BY 3.0 IGO.
- 5.• Rajoo KS, Karam DS, Ismail A, Arifin A. Evaluating the leachate contamination impact of landfills and open dumpsites from developing countries using the proposed Leachate Pollution Index for Developing Countries (LPIDC). Environ Nanotechnol Monit Manag. 2020;14:100372. This artcle has

classified the types of landfills based on operating method and highlights the use of leachate pollution index for identification of pollution potential of ladfills in developing countries.

- Idowu IA, et al. An analyses of the status of landfill classification systems in developing countries: sub Saharan Africa landfill experiences. Waste Manage. 2019;87:761–71.
- 7.• Bhalla B, Saini M, Jha M. Effect of age and seasonal variations on leachate characteristics of municipal solid waste landfill. Int J Res Eng Technol. 2013;2(8):223–232. This paper discusses the effect of age and seasonal variations on leachate characteristics of leachate generated from municipal solid waste (MSW) landfill.
- Youcai Z. Pollution control technology for leachate from municipal solid waste : landfills, incineration plants, and transfer stations. San Diego, UNITED STATES: Elsevier Sci Technol. 2018.
- 9. •• Costa AM, Alfaia RG, Campos JC. Landfill leachate treatment in Brazil–An overview. J Environ Manag. 2019;232:110–116. This review describes the state-of-the-art approaches to treatments applied to leachate in Brazil, highlighting the new technologies and alternatives that are still in the research phase, and compares the leachate treatment technologies applied around the world with the current scenario in Brazil.
- 10.•• Kamaruddin MA, Yusoff MS, Rui LM, Isa AM, Zawawi MH, Alrozi R. An overview of municipal solid waste management and landfill leachate treatment: Malaysia and Asian perspectives. Environ Sci Pollut Res. 2017;24(35):26988–27020. This paper summarises an overview of landfill operation and leachate treatment availability reported in literature: a broad spectrum of landfill management opportunity, leachate parameter discussions and the way forward of landfill leachate treatment applicability.
- 11.• Kjeldsen P, Barlaz MA, Rooker AP, Baun A, Ledin A, Christensen TH. Present and long-term composition of MSW landfill leachate: a review. Crit Rev Environ Sci Technol. 2002;32(4):297–336. This review identifies the constituents of landfill leachate and discusses the long term behaviour of landfills.
- Kumari M, Ghosh P, Thakur IS. Landfill leachate treatment using bacto-algal co-culture: an integrated approach using chemical analyses and toxicological assessment. Ecotoxicol Environ Saf. 2016;128:44–51.
- 13.•• Ramakrishnan A, Blaney L, Kao J, Tyagi RD, Zhang TC, Surampalli RY. Emerging contaminants in landfill leachate and their sustainable management. Environ Earth Sci. 2015;73(3):1357–1368. This review article focuses on ECs including pharmaceuticals, personal care products, surfactants, plasticizers, fire retardants, pesticides and nanomaterials in landfill leachate.
- 14.• Somani M, Datta M, Gupta S, Sreekrishnan T, Ramana G. Comprehensive assessment of the leachate quality and its pollution potential from six municipal waste dumpsites of India. Bioresource Technol Rep. 2019;6:198–206. This atcle assesthe leachate charateristics from landfills in India and has identified the more pollution potential in fresh leachate than old leachate.
- 15.•• Adhikari B, Dahal KR, Khanal SN. A review of factors affecting the composition of municipal solid waste landfill leachate. Int J Eng Sci Innov Tech. 2014;3(5):272–281. This review describes the factors affecting the composition of landfill leachate.
- Vithanage M, Wijesekara S, Siriwardana A, Mayakaduwa SS, Ok AS. Management of municipal solid waste landfill leachate: a global environmental issue. Environ Deterioration Hum Health: Springer. 2014;263–288.
- 17.• Wijesekara S, et al. Fate and transport of pollutants through a municipal solid waste landfill leachate in Sri Lanka. Environ Earth Sci. 2014;72(5):1707–1719. This study focuses on the

characterization of leachate generated from a landfill in tropical Si Lanka.

- 18.•• Vaccari M, Tudor T, Vinti G. Characteristics of leachate from landfills and dumpsites in Asia, Africa and Latin America: an overview. Waste Manag. 2019;95:416–431. This study examines differences in pollutant levels in the leachate between landfills and dumpsites in Africa, Asia and Latin America.
- Renou S, Givaudan J, Poulain S, Dirassouyan F, Moulin P. Landfill leachate treatment: review and opportunity. J Hazard Mater. 2008;150(3):468–93.
- 20. Bove D, Merello S, Frumento D, Arni SA, Aliakbarian B, Converti A. A critical review of biological processes and technologies for landfill leachate treatment. Chem Eng Technol. 2015;38(12):2115–2126. This review paper compares the processes, alternative methods and technological improvements used in landfill leachate treatment focussing on noval technologies to remove nutrients.
- 21.• Luo H, Zeng Y, Cheng Y, He D, Pan X. Recent advances in municipal landfill leachate: a review focusing on its characteristics, treatment, and toxicity assessment. Sci Total Environ. 2020;703:135468. This review highlights suitable treatment technologies to treat landfill leachate based on COD, BOD/ COD ratio, and landfill age.
- 22.•• Teng C, Zhou K, Peng C, Chen W. Characterization and treatment of landfill leachate: a review. Water Res. 2021;203:117525. In this study, recent advances on the properties of landfill leachate, its characterization methods and treatment techniques are critically reviewed.
- 23.• Qi C, Huang J, Wang B, Deng S, Wang B, Yu G. Contaminants of emerging concern in landfill leachate in China: a review. Emerg Contam. 2018;4(1):1–10. This review paper summarizes the occurrence, removal and ecological risk of contaminants of emerging concern (CEC) reported in landfill leachate in China
- Peel MC, Finlayson BL, McMahon TA. Updated world map of the Köppen-Geiger climate classification. Hydrol Earth Syst Sci. 2007;11(5):1633–44.
- 25. Beck HE, Zimmermann NE, McVicar TR, Vergopolan N, Berg A, Wood EF. Present and future Köppen-Geiger climate classification maps at 1-km resolution. Scientific data. 2018;5(1):1–12.
- Köppen W. Die Wärmezonen der Erde, nach der Dauer der heissen, gemässigten und kalten Zeit und nach der Wirkung der Wärme auf die organische Welt betrachtet. Meteorol Z. 1884;1(21):5–226.
- 27.•• Tałałaj IA, Biedka P, Bartkowska I. Treatment of landfill leachates with biological pretreatments and reverse osmosis. Environ Chem Lett. 2019;17(3):1177–1193. This study classifies the landfill leachate based on leachate characteristics to ages as fresh leachate, intermediate leachate and matured leachate.
- Anku WW, Mamo MA, Govender PP. Phenolic compounds in water: sources, reactivity, toxicity and treatment methods. Phenolic compounds-natural sources, importance and applications. 2017;419–443.
- Slack R, Gronow J, Voulvoulis N. Household hazardous waste in municipal landfills: contaminants in leachate. Sci Total Environ. 2005;337(1–3):119–37.
- Schink B, Philipp B, Müller JA. Anaerobic degradation of phenolic compounds. Naturwissenschaften. 2000;87(1):12–23.
- 31. Umar M, Aziz HA, Yusoff MS. Variability of parameters involved in leachate pollution index and determination of LPI from four landfills in Malaysia. Int J Chem Eng. 2010;2010. This paper highlights the use of leachate pollution index to quantify the pollution potential of landfill leachate and discusses the parameters required to calculate LPI in terms of their variations over time.
- 32.•• Abunama T, Moodley T, Abualqumboz M, Kumari S, Bux F. Variability of leachate quality and polluting potentials in

light of Leachate Pollution Index (LPI)–A global perspective. Chemosphere. 2021;131119. This review comprehensively assess and characterise leachate quality from waste disposal facilities (WDFs), landfills and dumpsites, located in 61 countries worldwide.

- Hussain A, Filiatrault M, Guiot SR. Acidogenic digestion of food waste in a thermophilic leach bed reactor: effect of pH and leachate recirculation rate on hydrolysis and volatile fatty acid production. Biores Technol. 2017;245:1–9.
- Gautam P, Kumar S. Characterisation of hazardous waste landfill leachate and its reliance on landfill age and seasonal variation: a statistical approach. J Environ Chem Eng. 2021;9(4): 105496.
- 35.•• Hussein M, Yoneda K, Zaki ZM, Amir A. Leachate characterizations and pollution indices of active and closed unlined landfills in Malaysia. Environ Nanotechnol Monit Manag. 2019;12:00232. This study aims to characterize and compare raw leachate from active landfills and closed landfill, then subsequently quantify the potential leachate contamination from each landfill using Leachate Pollution Index (LPI).
- 36.•• Kumar D, Alappat BJ. Evaluating leachate contamination potential of landfill sites using leachate pollution index. Clean Technol Environ Policy. 2005;7(3):190–197. This paper introduces the concept of the leachate pollution index, a tool for quantifying the leachate pollution potential of landfill sites and demonstrates the practical application of it.
- Mor S, Ravindra K, Dahiya R, Chandra A. Leachate characterization and assessment of groundwater pollution near municipal solid waste landfill site. Environ Monit Assess. 2006;118(1):435–56.
- Christensen TH, et al. Biogeochemistry of landfill leachate plumes. Appl Geochem. 2001;16(7–8):659–718.
- Borggaard OK, Holm PE, Strobel BW. Potential of dissolved organic matter (DOM) to extract As, Cd Co, Cr, Cu, Ni, Pb and Zn from polluted soils: a review. Geoderma. 2019;343:235–46.
- 40. Lofrano G, et al. Occurrence and potential risks of emerging contaminants in water. Visible Light Active Structured Photocatalysts for the Removal of Emerging Contaminants: Elsevier. 2020;1–25.
- 41.• Andrews WJ, Masoner JR, Cozzarelli IM. Emerging contaminants at a closed and an operating landfill in Oklahoma. Groundwater Monit Remediat. 2012;32(1):120–130. This study highlights the presence of emerging contaminants in landfill leachate.
- 42.• Masoner JR, Kolpin DW, Furlong ET, Cozzarelli IM, Gray JL, Schwab EA. Contaminants of emerging concern in fresh leachate from landfills in the conterminous United States. Environ Sci: Proc Impacts. 2014;16(10):2335–2354. This study highlights the presence of emerging contaminants in landfill leachate.
- Yi X, Tran NH, Yin T, He Y, Gin KY-H. Removal of selected PPCPs, EDCs, and antibiotic resistance genes in landfill leachate by a full-scale constructed wetlands system. Water Res. 2017;121:46–60.
- 44.• Eggen T, Moeder M, Arukwe A. Municipal landfill leachates: a significant source for new and emerging pollutants. Sci Total Environ. 2010;408(21):5147–5157. This study report qualitative and quantitative data on the occurrence of new and emerging compounds with increasing environmental and public health concern in water- and particle phase of landfill leachates.
- Clarke BO, Anumol T, Barlaz M, Snyder SA. Investigating landfill leachate as a source of trace organic pollutants. Chemosphere. 2015;127:269–75.
- Kumar D, Alappat BJ. Analysis of leachate contamination potential of a municipal landfill using leachate pollution index. Workshop Sust Landfill Manag. 2003;147:153.

- Rafizul I, Alamgir M. Assessment of parameters involved in leachate pollution index and evaluation of contamination potential of pilot scale landfill lysimeter using LPI. The Journal of Solid Waste Technology and Management. 2013;39(1):51–70.
- Munir S, Tabinda AB, Ilyas A, Mushtaq T. Characterization of leachate and leachate pollution index from dumping sites in lahore, pakista. J Appl Environ Biol Sci. 2014;4(4):165–70.
- 49.•• Kumar D, Alappat BJ. Selection of the appropriate aggregation function for calculating leachate pollution index. Pract Periodic Hazard Toxic Radioact Waste Manag. 2004;8(4):253–264. This paper introduces the leachate pollution index calculation and outlines the calculation procedure.
- 50. Abbas AA, Jingsong G, Ping LZ, Ya PY, Al-Rekabi WS. Review on LandWll leachate treatments. J Appl Sci Res 2009;5(5):534– 545. This paper reviews of landfill leachate treatments. The advantages and disadvantages of the various existing leachate treatments discussed.
- 51.• Mojiri A, et al. Treatment of landfill leachate with different techniques: an overview. Water Reuse. 2021;11(1):66–96. This paper explain the characteristics of landfill leachate and define the practicality of using different techniques for treating landfill leachate.
- 52.• Wang K, Li L, Tan F, Wu D. Treatment of landfill leachate using activated sludge technology: a review. Archaea. 2018;2018. This review paper describes the characteristics and treatment of leachate using activated sludge processes.
- 53. Aziz SQ, Aziz HA, Yusoff MS, Bashir MJ. Landfill leachate treatment using powdered activated carbon augmented sequencing batch reactor (SBR) process: optimization by response surface methodology. J Hazard Mater. 2011;189(1-2):404-413. This paper discusses the use of SBR for landfill leachate treatment.
- 54.• Jagaba A, et al. Sequencing batch reactor technology for landfill leachate treatment: a state-of-the-art review. J Environ Manag. 2021;282:111946. This paper reviews the stae-of-art SBR technology in treating landfill leachate.
- 55.• Xiong J, Zheng Z, Yang X, He J, Luo X, Gao B. Mature landfill leachate treatment by the MBBR inoculated with biocarriers from a municipal wastewater treatment plant. Proc Saf Environ Prot. 2018;119:304–310. This study examines the nitrification efficiency of the moving bed biofilm reactor (MBBR) inoculated with biocarriers from a municipal wastewater treatment plant to treat leachate.
- Nanayakkara B, Dayanthi W, Herath H, Tharanga K, Kawamoto K. Anaerobic filter treatment of landfill-leachate using low-cost filter materials. Engineer. 2020;53(01):29–39.
- 57.• Tsui T-H, Wu H, Song B, Liu S-S, Bhardwaj A, Wong JW. Food waste leachate treatment using an Upflow Anaerobic Sludge Bed (UASB): effect of conductive material dosage under low and high organic loads. Bioresource Technol. 2020;304:122738. This article asses the performance of UASB for treating food waste leachate with the objective of studying the effect of conductive material on anaerobic digestion.
- 58.• Zhang T, Ding L, Ren H. Pretreatment of ammonium removal from landfill leachate by chemical precipitation. J Hazard Mater. 2009:166(2–3):911–915. This article describes the removal of ammonium from landfill leachate by chemical precipitation.
- 59.• Deng Y, Englehardt JD. Electrochemical oxidation for landfill leachate treatment. Waste Manag. 2007;27(3):380–388. This paper aims at providing an overview of electrochemical oxidation processes used for treatment of landfill leachate.
- 60. Assou M, El Fels L, El Asli A, Fakidi H, Souabi S, Hafidi M. Landfill leachate treatment by a coagulation–flocculation process: effect of the introduction order of the reagents. Desalin Water Treat. 2016;57(46):21817–26. This paper highlights that the

physicochemical process of coagulation-flocculation is highly effective and economically suitable for leachate treatment.

- 61.• de Almeida R, et al. Nanofiltration applied to the landfill leachate treatment and preliminary cost estimation. Waste Manag Res. 2020;38(10):1119–1128. This study aimed to investigate the technical feasibility and economic parameters involved in a full-scale NF plant for the treatment of leachate previously treated by the physicochemical process.
- 62.• Reshadi MAM, Bazargan A, McKay G. A review of the application of adsorbents for landfill leachate treatment: focus on magnetic adsorption. Sci Total Environ. 2020;731:138863. This review comprehensively discusses both conventional and magnetic adsorbents for landfill leachate treatment.
- 63.• Deng Y, et al. Review on electrochemical system for landfill leachate treatment: performance, mechanism, application, shortcoming, and improvement scheme. Sci Total Environ. 2020;140768. This article reviews the electrochemical standalone processes and the electrochemical integrated processes for landfill leachate treatment considering the performance, mechanism, application, existing problems, and improvement schemes such as cost-effectiveness.
- Fan H-J, Shu H-Y, Yang H-S, Chen W-C. Characteristics of landfill leachates in central Taiwan. Sci Total Environ. 2006;361(1–3):25–37.
- 65.• Li G, Wang W, Du Q. Applicability of nanofiltration for the advanced treatment of landfill leachate. J Appl Polym Sci. 2010;116(4):2343–2347. This article outlines the use of combined membrane engineering process developed to effectively treat the landfill leachate.
- 66.•• Babaei S, Sabour MR, Moftakhari Anasori Movahed S. Combined landfill leachate treatment methods: an overview. Environ Sci Pollut Res. 2021;28(42):59594–59607. This article gives an overview of integrating biological and physicchemical methods to treat landfill leachate.
- Rani A, Negi S, Hussain A, Kumar S. Treatment of urban municipal landfill leachate utilizing garbage enzyme. Biores Technol. 2020;297: 122437.
- 68. Madera-Parra CA. Treatment of landfill leachate by polyculture constructed wetlands planted with native plants. Ingeniería y competitividad. 2016;18(2):183–192. This paper presents the results of the study at pilot scale of constructed wetland (CW) for landfill leachate (LL) treatment planted with polycultures of tropical species Gynerium sagittatum, Colocasia esculenta and Heliconia psittacorum.
- Contrera RC, Culi MJL, Morita DM, Rodrigues JAD, Zaiat M, Schalch V. Biomass growth and its mobility in an AnSBBR treating landfill leachate. Waste Manage. 2018;82:37–50.
- 10. Lim CK, et al. Treatment of landfill leachate using ASBR combined with zeolite adsorption technology. 3 Biotech. 2016;6(2):1–6. This article highlights the use of an aerobic sequencing batch reactor for real landfill leachate treatment.
- Maslahati Roudi A, Chelliapan S, Wan Mohtar WHM, Kamyab H. Prediction and optimization of the Fenton process for the treatment of landfill leachate using an artificial neural network. Water. 2018;10(5):595.
- 72. Amr SSA, Zakaria SNF, Aziz HA. Performance of combined ozone and zirconium tetrachloride in stabilized landfill leachate treatment. J Mater Cycles Waste Manag. 2017;19(4)1384–1390.

This study investigates the performance of combined ozonation and zirconium tetrachloride (ZrCl 4) for an anaerobic stabilized landfill leachate treatment.

- Braga WLM, et al. Optimization of the treatment of sanitary landfill by the ozonization catalysed by modified nanovermiculite in a rotating packed bed. J Clean Prod. 2020;249: 119395.
- Pavithra S, Shanthakumar S. Removal of COD, BOD and color from municipal solid waste leachate using silica and iron nano particles–a comparative study. Global Nest J. 2017;19:122–30.
- Banch TJ, Hanafiah MM, Alkarkhi AF, Abu Amr SS. Factorial design and optimization of landfill leachate treatment using tannin-based natural coagulant. Polymers. 2019;11(8)1349.
- Aziz HA, Rahim NA, Ramli SF, Alazaiza MY, Omar FM, Hung Y-T. Potential use of Dimocarpus longan seeds as a flocculant in landfill leachate treatment. Water. 2018;10(11):1672.
- N.A. Zainol, L.B. Pin, N.A. Rashid, A.A. Ghani, S.N. Zailani, A.L.A. Rani. Treatment of landfill leachate by coagulationflocculation process using red earth as coagulant. AIP Conf Proc. 2018;2030(1):020043. AIP Publishing LLC.
- 78.• Scandelai APJ, Zotesso JP, Jegatheesan V, Cardozo-Filho L, Tavares CRG. Intensification of supercritical water oxidation (ScWO) process for landfill leachate treatment through ion exchange with zeolite. Waste Manag. 2020;101:259–267. This paper evaluates the intensification of the ScWO process through ion exchange with zeolite aiming at proposing a treatment system that effectively removes both organic matter and ammonia from leachate.
- 9. de Oliveira MS, da Silva LF, Barbosa AD, Romualdo LL, Sadoyama G, Andrade LS. Landfill leachate treatment by combining coagulation and advanced electrochemical oxidation techniques. Chem Electro Chem. 2019;6(5):1427–1433. This paper presents and discusses the results obtained in the treatment of raw landfill leachate (RLL) with a combination of coagulation-flocculation (Alum) and electrochemical techniques, using a filter-press reactor with a borondoped diamond electrode.
- 80.• Nazia S, Sahu N, Jegatheesan V, Bhargava SK, Sridhar S. Integration of ultrafiltration membrane process with chemical coagulation for proficient treatment of old industrial landfill leachate. Chem Eng J. 2021;412:128598. This article highlights the use of coagulation integrated UF process for the treatment of landfill leachate showing higher reduction for color, odor, and turbidity.
- 81.• Ishak AR, Hamid FS, Mohamad S, Tay KS. Stabilized landfill leachate treatment by coagulation-flocculation coupled with UV-based sulfate radical oxidation process. Waste Manag. 2018;76:575–581. This article presents t he feasibility of coagulation-flocculation coupled with UV-based sulfate radical oxidation process in the removal of chemical oxygen demand of stabilized landfill leachate.
- Wang J-M, Lu C-S, Chen Y-Y, Fan H-J. Landfill leachate treatment with Mn and Ce oxides impregnated GAC–ozone treatment process. Colloids Surf, A. 2015;482:536–43.

Publisher's Note Springer Nature remains neutral with regard to jurisdictional claims in published maps and institutional affiliations.